

CHALLENGES

MEETING THE CHALLENGES

SOLVING FOR SUSTAINABILITY

WHAT'S NEXT FOR YOU?







Construction sector challenges



CO2 emissions and energy consumption



Construction and demolition waste



Contributing affordable, effective solutions for sustainability





Challenges affecting all of us



Institutional pressure to fulfil sustainability mandates



Raw materials scarcity



Reducing GHG emissions













Sustainability integral to corporate strategy



Sustainable strategies guide operational planning



Continuous vertical feedback loop







A team of sustainability specialists



Sustainability solution engineers



CO₂ experts



Sustainability purchasing category managers



Environmental experts



Developing skills







Working for sustainability

Sustainable solutions at every phase



OPERATIONS & MAINTENANCE





Processes



Circular construction



Life Cycle Analysis (LCA)

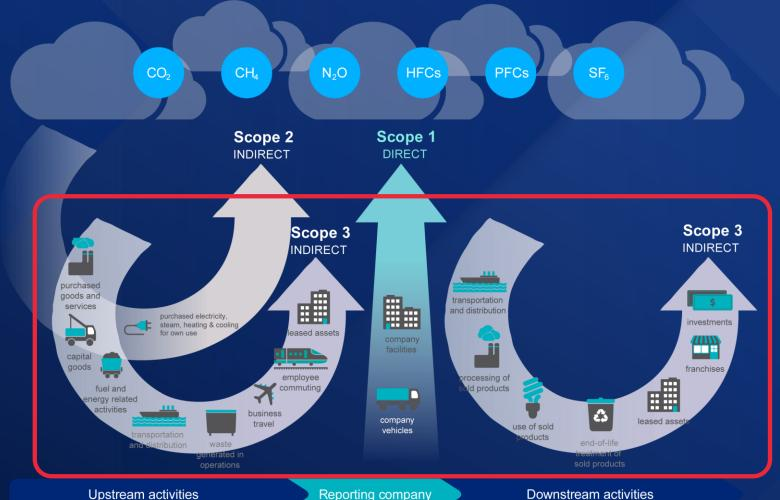


Building Information
Management (BIM),
ISO 19650-2:2018
certified





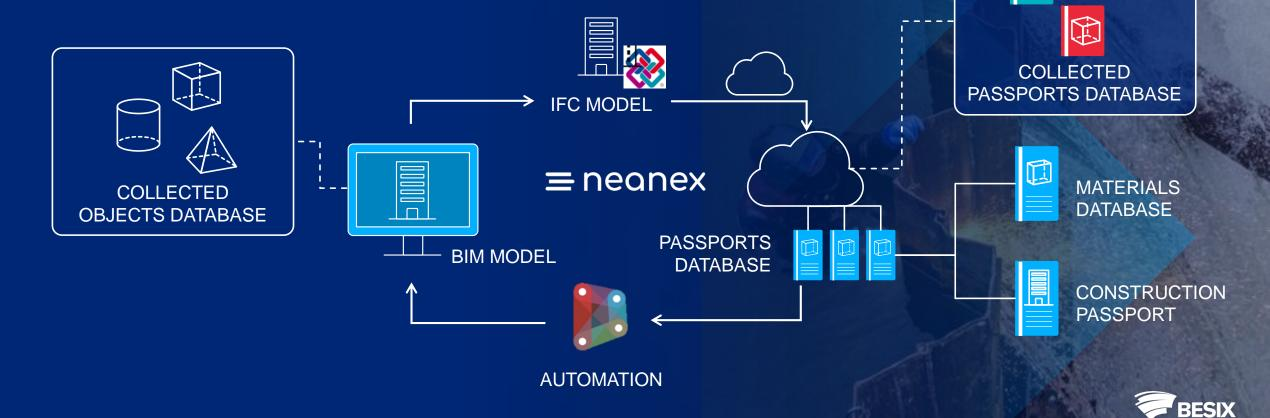
Sustainable supply chain





Long-term resource circularity

Material Passport







Innovative Business Models



aug·e

Smart building



= neanex

Data organisation and monitoring







BUILD

Lowest environmental impact, best technology and

quality

Broad expertise enables greener operations



Responsible supply chain



Low-impact and eco-friendly building materials



Low-impact site installation and construction equipment



Alternative fuels









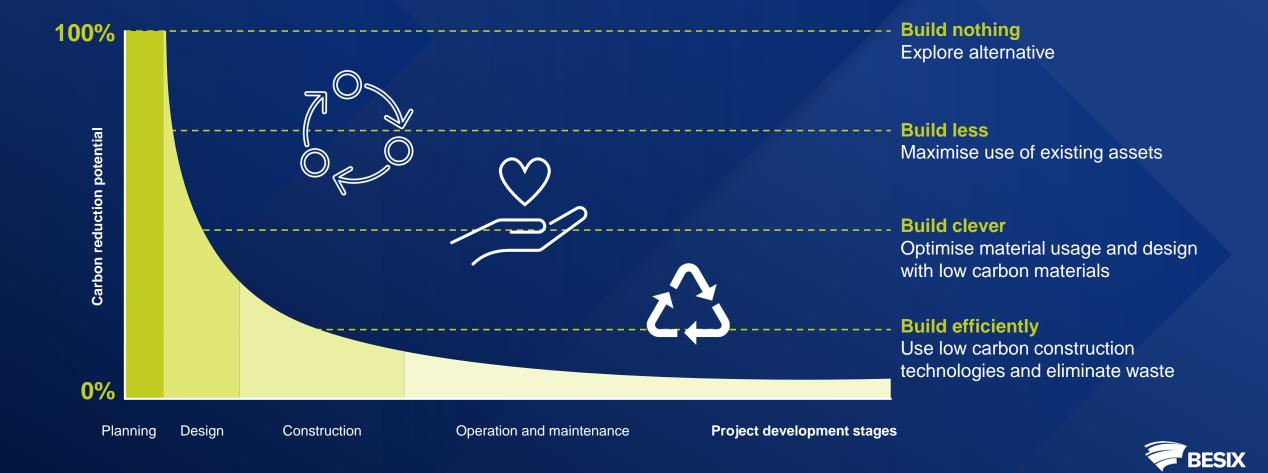
WHAT'S NEXT?



Contribute to the transition towards a low-carbon & low-waste society



SUSTAINABLE THROUGH DESIGN





NEW EMPLOYMENT OPPORTUNITIES



Circular skills



Digital & Connected expertise



Innovative **business**



NWOW employment



Supply chain turnaround



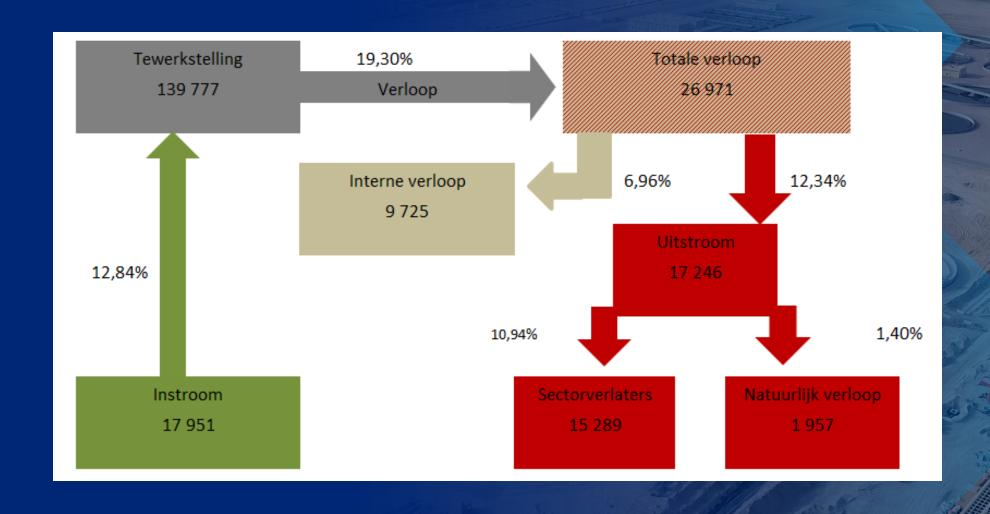
Construction as important employer

	Flanders	Wallonië	Brussel	Total
Blue Collar	92286	46911	7691	146888
White Collar	33205	11175	4698	49078
Total	125491	58086	12389	195966





CONSTRUCTION ATTRITION







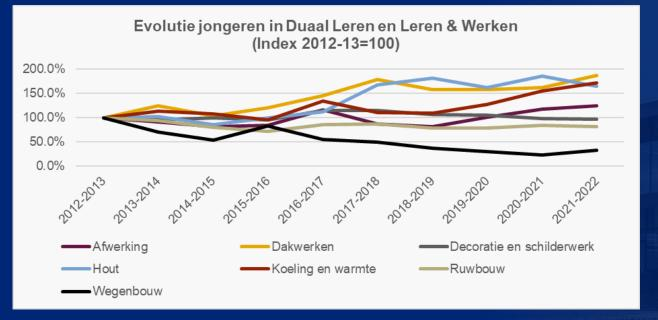
CONSTRUCTION EDUCATION

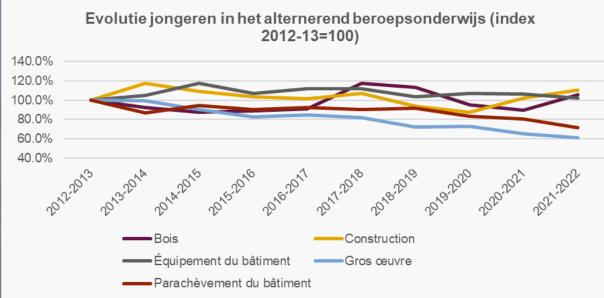
BSO & TSO	2012-13	2013-14	2014-15	2015-16	2016-17	2017-18	2018-19	2019-20	2020-21	2021-22
Bruxelles	883	879	920	882	859	851	827	770	927	748
Flandre	13.376	13.099	12.904	12.758	12.164	11.787	11.232	10.817	10.968	11.179
Wallonie	7.249	7.192	7.227	7.153	6.996	6.587	6.175	5.818	5.762	5.730
Total	21.508	21.170	21.051	20.793	20.019	19.225	18.234	17.405	17.657	17.657





CONSTRUCTION EDUCATION









Finishing

Technology

Structural works





COMPETENCE FUTURE



Social Skills

Communication
Feedback
Coordination
Flexibility
Planning

General Construct Skills

Safety
Waste management
Tools & Machinery
Smart devices
Building Materials

Specific Construct Skills

Wood
Insulation
Brickwork
Prefab
Foundations







Preferred Employer

Growing as a Preferred Employer

Diversity & Inclusion



+80 nationalities

1 out of 2 young engineers recruited were female in 2019

9.5 years average length of service

Diversity & Inclusion policy

BETTER program



CONSTRUCTION AS EMPLOYER

